Budget Consultation 2024-25

https://consultation.oxford.gov.uk/financial-services/budget-consultation-2024-25

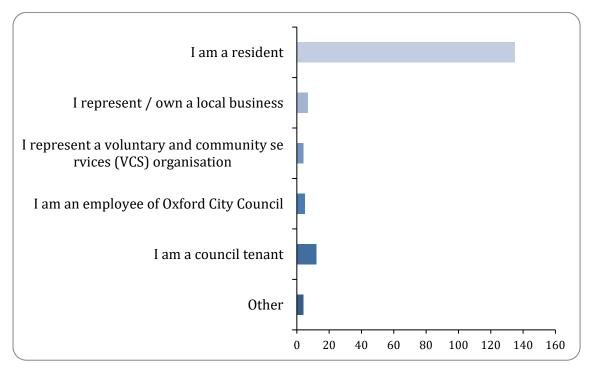
This report was created on Friday 12 January 2024 at 12:22

The activity had not yet closed when this report was generated. As such, this report may not accurately reflect the final distribution of responses, and should be treated as interim only.

Responses to this survey: 146

1: In which role(s) are you responding to this survey. Please tick all that apply.

Role



Option	Total	Percent
I am a resident	135	92.47%
I represent / own a local business	7	4.79%
I represent a voluntary and community services (VCS) organisation	4	2.74%
l represent another stakeholder e.g. parish council, health, police etc.	0	0.00%
I am an employee of Oxford City Council	5	3.42%

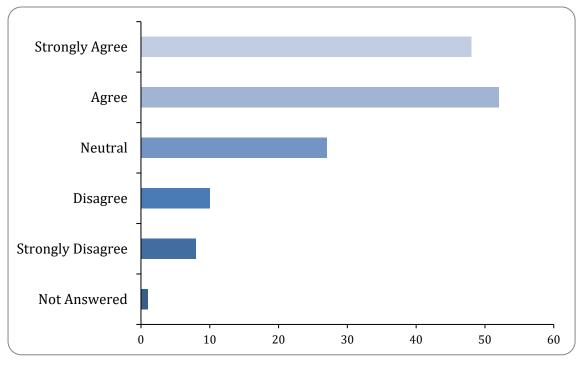
I am a council tenant	12	8.22%
Other	4	2.74%
Not Answered	0	0.00%

If Other, please provide details

There were 4 responses to this part of the question.

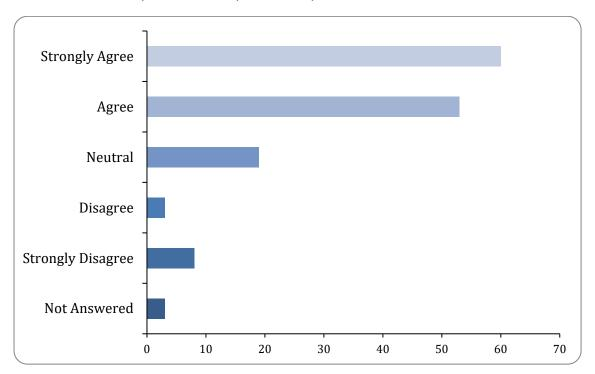
2: To what extent do you agree or disagree with these approaches?

Approaches - Using our wholly owned company, Oxford Direct Services Ltd to generate more income from external trading



Option	Total	Percent
Strongly Agree	48	32.88%
Agree	52	35.62%
Neutral	27	18.49%
Disagree	10	6.85%
Strongly Disagree	8	5.48%
Not Answered	1	0.68%

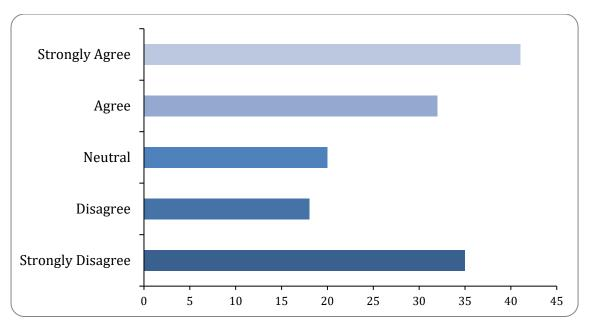
Approaches - Using our wholly owned company Oxford City Housing Ltd to develop social and market housing and deliver financial returns back to the council



There were 143 responses to this part of the question.

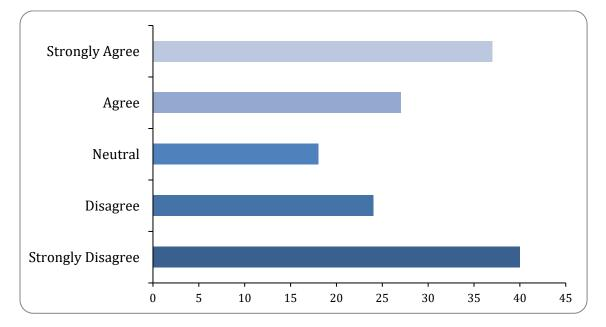
Option	Total	Percent
Strongly Agree	60	41.10%
Agree	53	36.30%
Neutral	19	13.01%
Disagree	3	2.05%
Strongly Disagree	8	5.48%
Not Answered	3	2.05%

Approaches - Increase council tax by the maximum level permitted (2.99% per year) to safeguard services



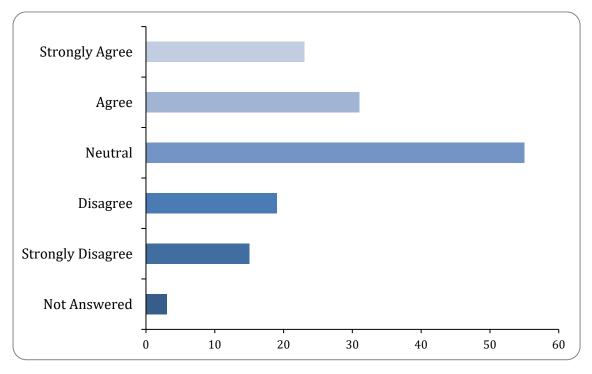
Option	Total	Percent
Strongly Agree	41	28.08%
Agree	32	21.92%
Neutral	20	13.70%
Disagree	18	12.33%
Strongly Disagree	35	23.97%
Not Answered	0	0.00%

Approaches - Increasing garden waste charges and car park charges in the city centre by around 5%



Option	Total	Percent
Strongly Agree	37	25.34%
Agree	27	18.49%
Neutral	18	12.33%
Disagree	24	16.44%
Strongly Disagree	40	27.40%
Not Answered	0	0.00%

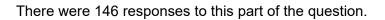
Approaches - Change to base council tax support, to those eligible to 85% of the council tax charge from 1-4-2025. Most authorities now require claimants to pay some element of the charge

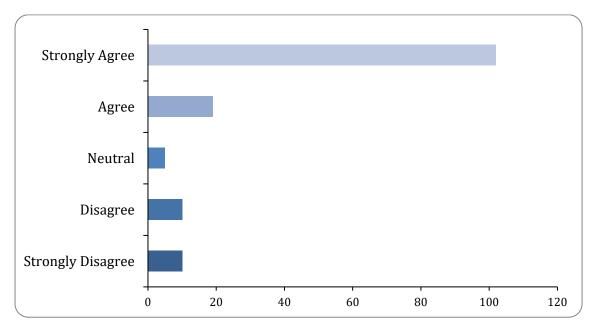


There were 143 responses to this part of the question.

Option	Total	Percent
Strongly Agree	23	15.75%
Agree	31	21.23%
Neutral	55	37.67%
Disagree	19	13.01%
Strongly Disagree	15	10.27%
Not Answered	3	2.05%

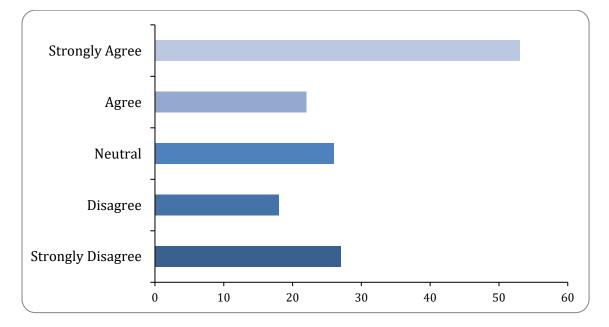
Approaches - Charging a 100% council tax premium on second homes and properties that have been empty for more than 1 year (currently it is 2 years) from 1-4-2024





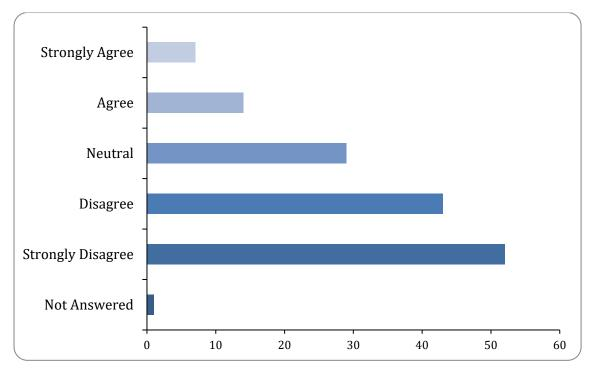
Option	Total	Percent
Strongly Agree	102	69.86%
Agree	19	13.01%
Neutral	5	3.42%
Disagree	10	6.85%
Strongly Disagree	10	6.85%
Not Answered	0	0.00%

Approaches - Removing the 1-month discount for unfurnished empty homes



Option	Total	Percent
Strongly Agree	53	36.30%
Agree	22	15.07%
Neutral	26	17.81%
Disagree	18	12.33%
Strongly Disagree	27	18.49%
Not Answered	0	0.00%

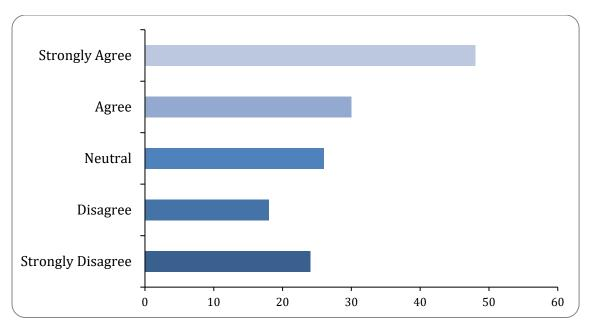
Approaches - Reduce the frequency of some street cleansing operations in suburban areas



There were 145 responses to this part of the question.

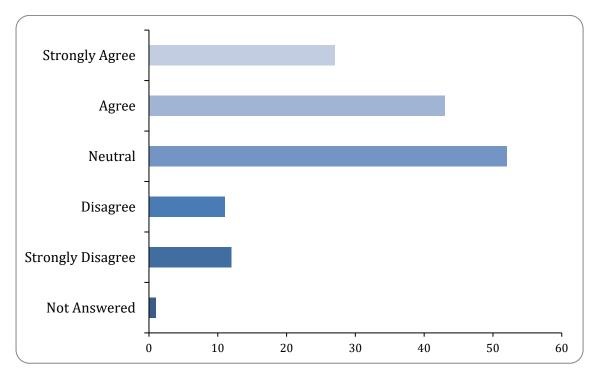
Option	Total	Percent
Strongly Agree	7	4.79%
Agree	14	9.59%
Neutral	29	19.86%
Disagree	43	29.45%
Strongly Disagree	52	35.62%
Not Answered	1	0.68%

Approaches - Reduce grass cutting frequencies in small parks from monthly to 6-weekly



Option	Total	Percent
Strongly Agree	48	32.88%
Agree	30	20.55%
Neutral	26	17.81%
Disagree	18	12.33%
Strongly Disagree	24	16.44%
Not Answered	0	0.00%

Approaches - Use balances and reserves as a one off support for services.



Option	Total	Percent
Strongly Agree	27	18.49%
Agree	43	29.45%
Neutral	52	35.62%
Disagree	11	7.53%
Strongly Disagree	12	8.22%
Not Answered	1	0.68%

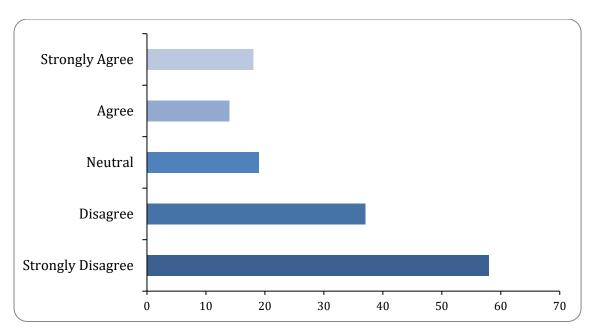
approaches 2 - Maintain all services but offer less

Strongly Agree Agree Neutral Disagree Strongly Disagree Not Answered 0 5 10 15 20 25 30 35 40 45 50

There were 144 responses to this part of the question.

Option	Total	Percent
Strongly Agree	3	2.05%
Agree	40	27.40%
Neutral	46	31.51%
Disagree	36	24.66%
Strongly Disagree	19	13.01%
Not Answered	2	1.37%

approaches 2 - Freeze Council Tax this year and make cuts in frontline services



Option	Total	Percent
Strongly Agree	18	12.33%
Agree	14	9.59%
Neutral	19	13.01%
Disagree	37	25.34%
Strongly Disagree	58	39.73%
Not Answered	0	0.00%

Please enter any additional comments

There were 55 responses to this part of the question.

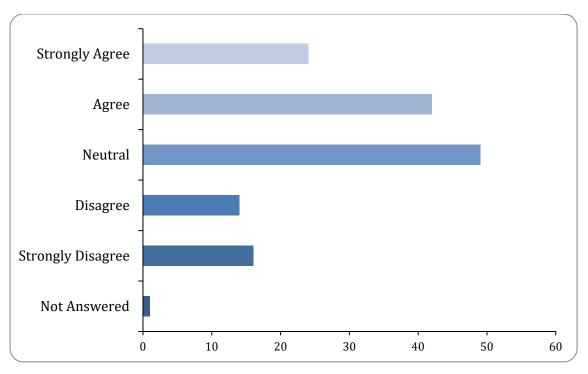
3: Are there any other proposals?

Please enter your comments

There were 61 responses to this part of the question.

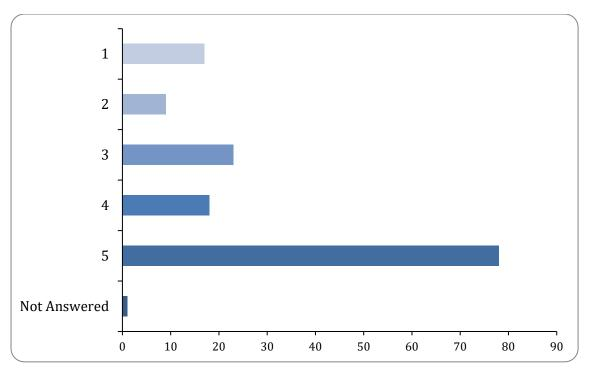
4: To what extent do you agree or disagree with the way that we are going to use NCIL?

Use of NCIL



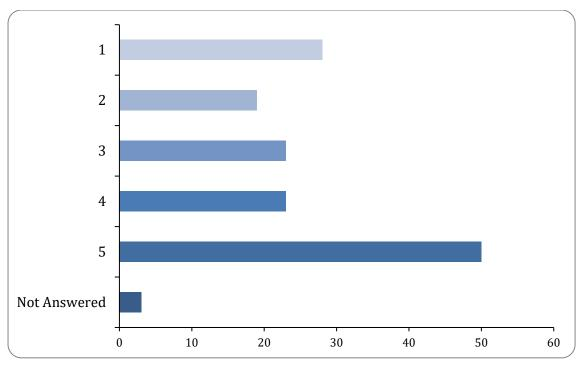
Option	Total	Percent
Strongly Agree	24	16.44%
Agree	42	28.77%
Neutral	49	33.56%
Disagree	14	9.59%
Strongly Disagree	16	10.96%
Not Answered	1	0.68%

5: On a scale of 1-5 where 1 is low and 5 is high, how would you rank the priority of the following services? Ranking of Priorities - Provision of affordable housing



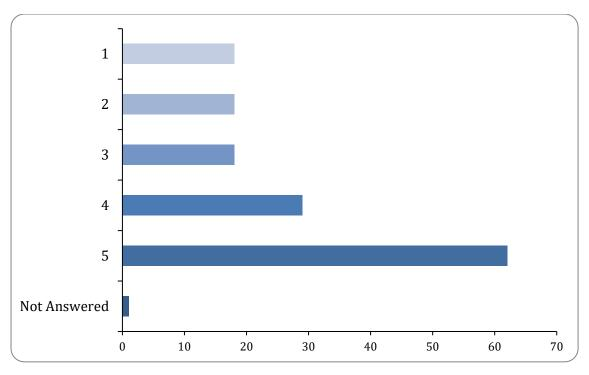
Option	Total	Percent
1	17	11.64%
2	9	6.16%
3	23	15.75%
4	18	12.33%
5	78	53.42%
Not Answered	1	0.68%

Ranking of Priorities - Tackling Climate Change



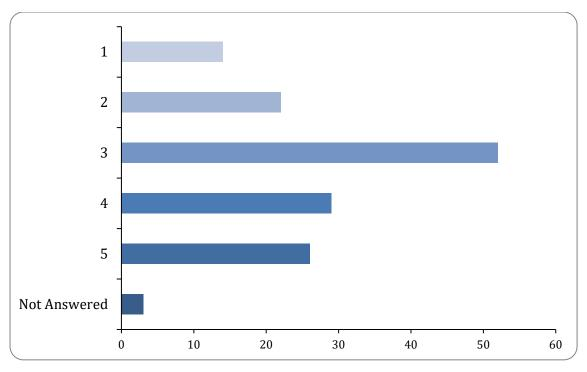
Option	Total	Percent
1	28	19.18%
2	19	13.01%
3	23	15.75%
4	23	15.75%
5	50	34.25%
Not Answered	3	2.05%

Ranking of Priorities - Preventing homelessness



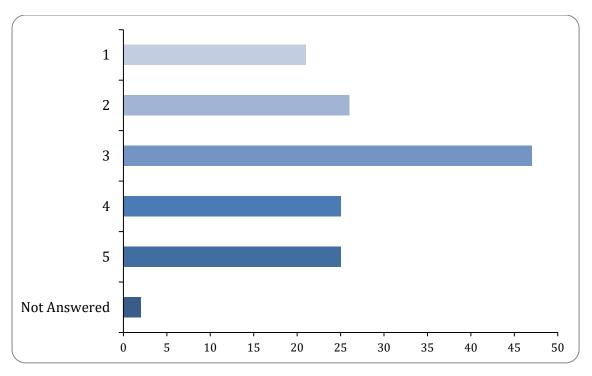
Option	Total	Percent
1	18	12.33%
2	18	12.33%
3	18	12.33%
4	29	19.86%
5	62	42.47%
Not Answered	1	0.68%

Ranking of Priorities - Providing and supporting community centres



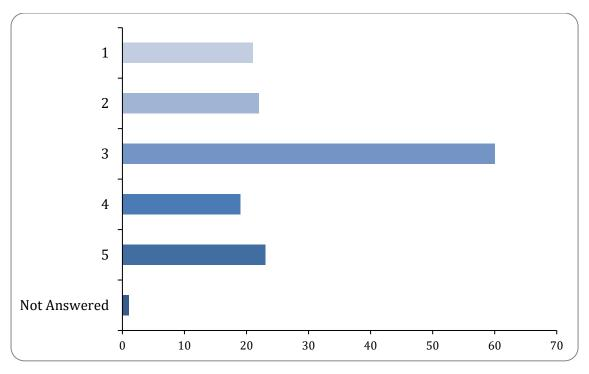
Option	Total	Percent
1	14	9.59%
2	22	15.07%
3	52	35.62%
4	29	19.86%
5	26	17.81%
Not Answered	3	2.05%

Ranking of Priorities - Encouraging our customers to self-serve, enabling access to more of our services electronically online



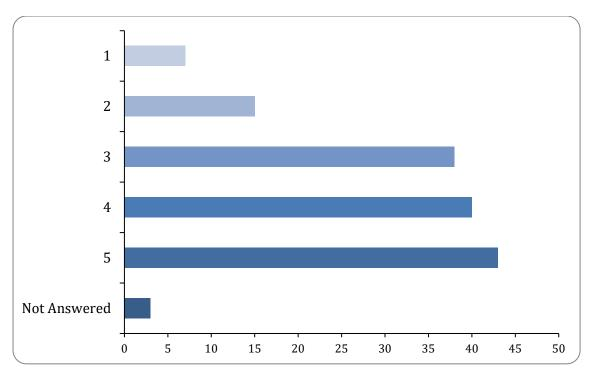
Option	Total	Percent
1	21	14.38%
2	26	17.81%
3	47	32.19%
4	25	17.12%
5	25	17.12%
Not Answered	2	1.37%

Ranking of Priorities - Enhancing our city centre



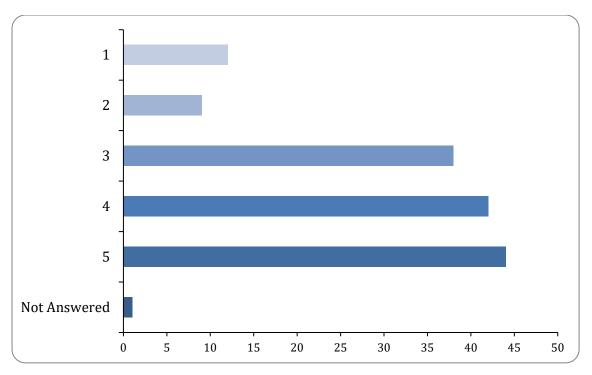
Option	Total	Percent
1	21	14.38%
2	22	15.07%
3	60	41.10%
4	19	13.01%
5	23	15.75%
Not Answered	1	0.68%

Ranking of Priorities - Keeping our city centre clean and tidy



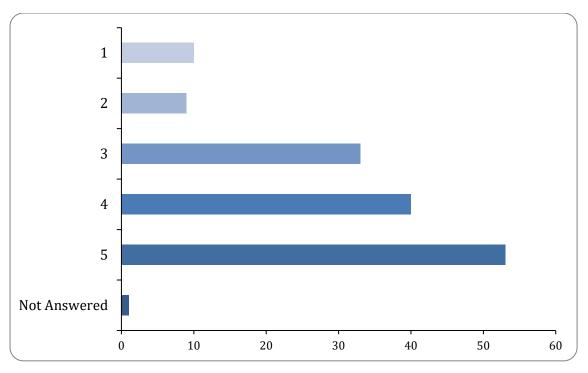
Option	Total	Percent
1	7	4.79%
2	15	10.27%
3	38	26.03%
4	40	27.40%
5	43	29.45%
Not Answered	3	2.05%

Ranking of Priorities - Maintaining and improving recycling



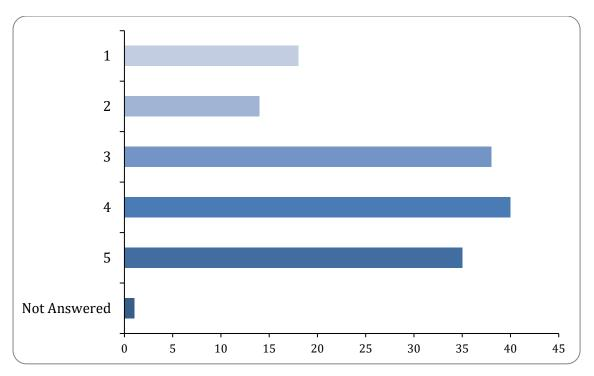
Option	Total	Percent
1	12	8.22%
2	9	6.16%
3	38	26.03%
4	42	28.77%
5	44	30.14%
Not Answered	1	0.68%

Ranking of Priorities - Maintaining parks and open spaces



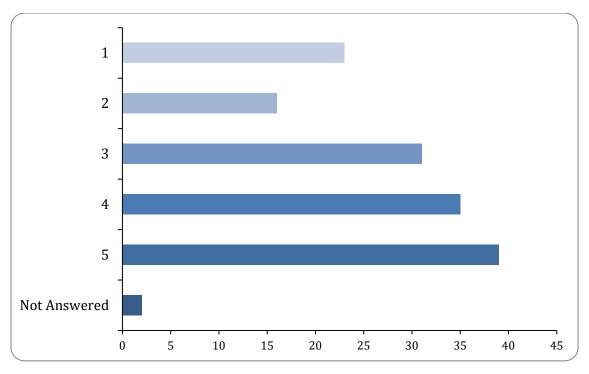
Option	Total	Percent
1	10	6.85%
2	9	6.16%
3	33	22.60%
4	40	27.40%
5	53	36.30%
Not Answered	1	0.68%

Ranking of Priorities - Providing leisure centres and keeping them affordable



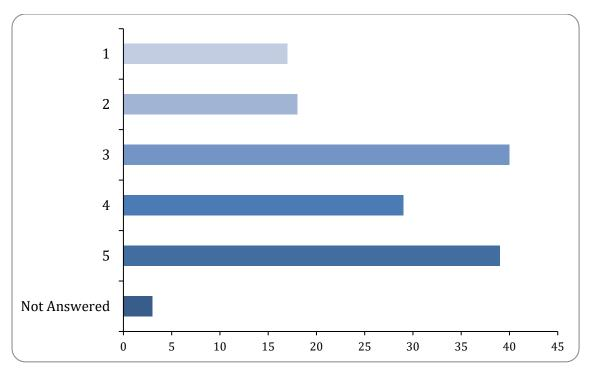
Option	Total	Percent
1	18	12.33%
2	14	9.59%
3	38	26.03%
4	40	27.40%
5	35	23.97%
Not Answered	1	0.68%

Ranking of Priorities - Providing services for young people



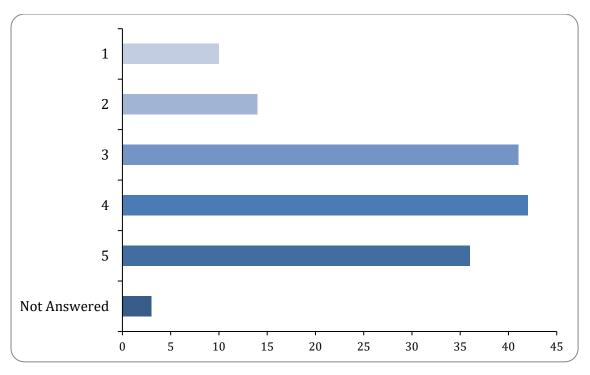
Option	Total	Percent
1	23	15.75%
2	16	10.96%
3	31	21.23%
4	35	23.97%
5	39	26.71%
Not Answered	2	1.37%

Ranking of Priorities - Helping with council tax for those on low income



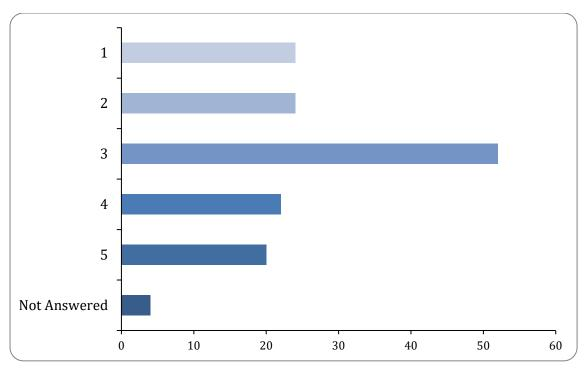
Option	Total	Percent
1	17	11.64%
2	18	12.33%
3	40	27.40%
4	29	19.86%
5	39	26.71%
Not Answered	3	2.05%

Ranking of Priorities - Supporting community safety



Option	Total	Percent
1	10	6.85%
2	14	9.59%
3	41	28.08%
4	42	28.77%
5	36	24.66%
Not Answered	3	2.05%

Ranking of Priorities - Providing grants to voluntary and community groups



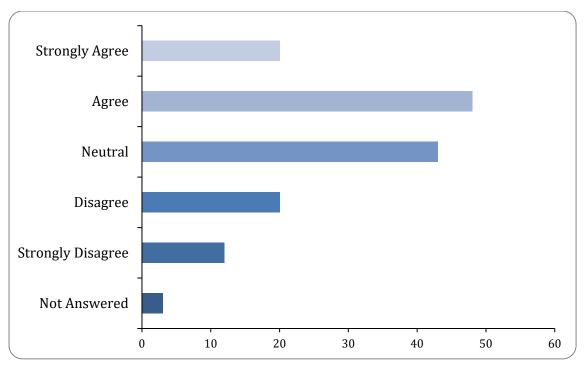
Option	Total	Percent
1	24	16.44%
2	24	16.44%
3	52	35.62%
4	22	15.07%
5	20	13.70%
Not Answered	4	2.74%

Please enter any additional comments here

There were 34 responses to this part of the question.

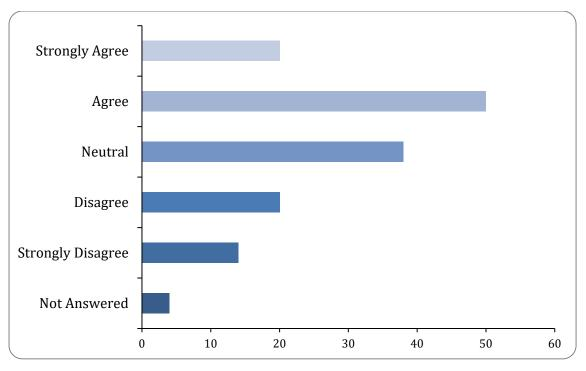
6: To what extent you agree or disagree with these schemes?

Significant Schemes - Covered market masterplan £7.2 million for to drive continued income.



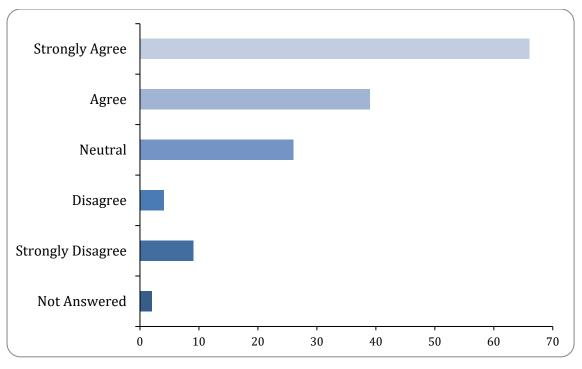
Option	Total	Percent
Strongly Agree	20	13.70%
Agree	48	32.88%
Neutral	43	29.45%
Disagree	20	13.70%
Strongly Disagree	12	8.22%
Not Answered	3	2.05%

Significant Schemes - Refurbishment and new build of Community Centre at East Oxford £4.3 million



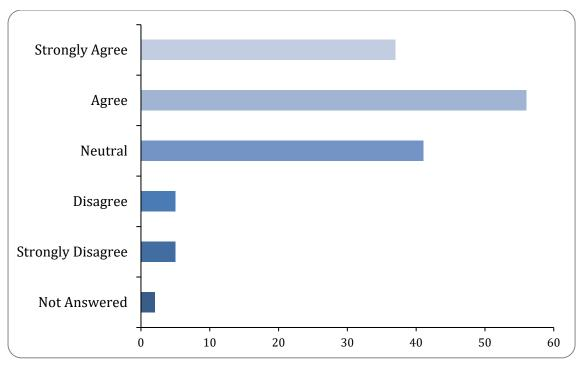
Option	Total	Percent
Strongly Agree	20	13.70%
Agree	50	34.25%
Neutral	38	26.03%
Disagree	20	13.70%
Strongly Disagree	14	9.59%
Not Answered	4	2.74%

Significant Schemes - New social housing- £352 million – which will deliver a return in the future



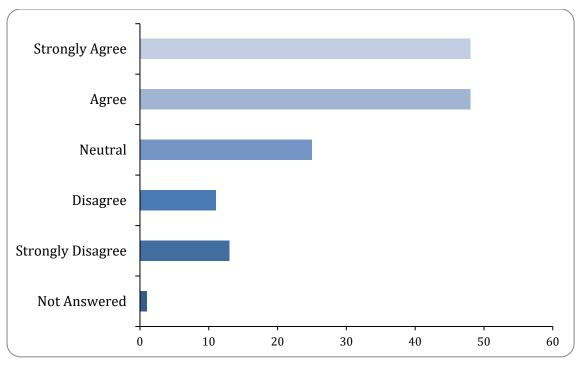
Option	Total	Percent
Strongly Agree	66	45.21%
Agree	39	26.71%
Neutral	26	17.81%
Disagree	4	2.74%
Strongly Disagree	9	6.16%
Not Answered	2	1.37%

Significant Schemes - Council dwelling internal and external capital investment , funded out of tenants' rents £40 million



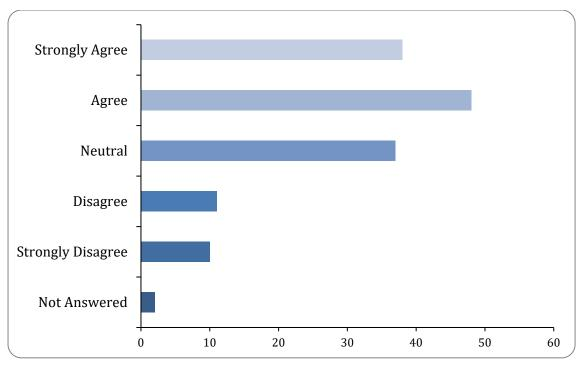
Option	Total	Percent
Strongly Agree	37	25.34%
Agree	56	38.36%
Neutral	41	28.08%
Disagree	5	3.42%
Strongly Disagree	5	3.42%
Not Answered	2	1.37%

Significant Schemes - Energy Efficiency initiatives and Climate Change improvement, funded out of tenants' rents £33 million



Option	Total	Percent
Strongly Agree	48	32.88%
Agree	48	32.88%
Neutral	25	17.12%
Disagree	11	7.53%
Strongly Disagree	13	8.90%
Not Answered	1	0.68%

Significant Schemes - Blackbird leys Regeneration - for the development of affordable and market housing, community centre, replacement shops and associated infrastructure - £14 million contribution



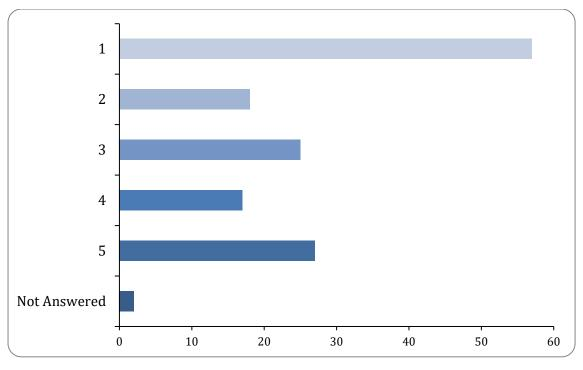
Option	Total	Percent
Strongly Agree	38	26.03%
Agree	48	32.88%
Neutral	37	25.34%
Disagree	11	7.53%
Strongly Disagree	10	6.85%
Not Answered	2	1.37%

Please enter any additonal comments here

There were 23 responses to this part of the question.

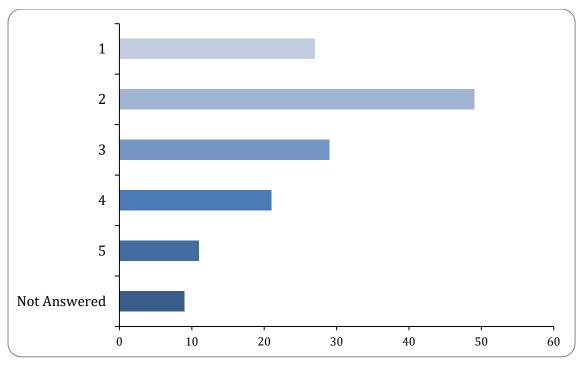
7: In what order should the council prioritise the following

Priorities for Council Housing - Building and acquiring new council homes



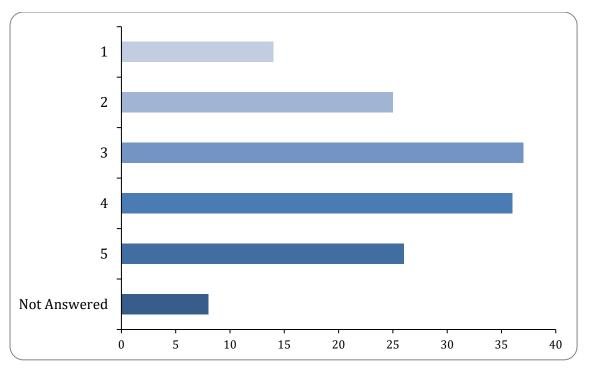
Option	Total	Percent
1	57	39.04%
2	18	12.33%
3	25	17.12%
4	17	11.64%
5	27	18.49%
Not Answered	2	1.37%

Priorities for Council Housing - Maintaining the quality of existing council homes



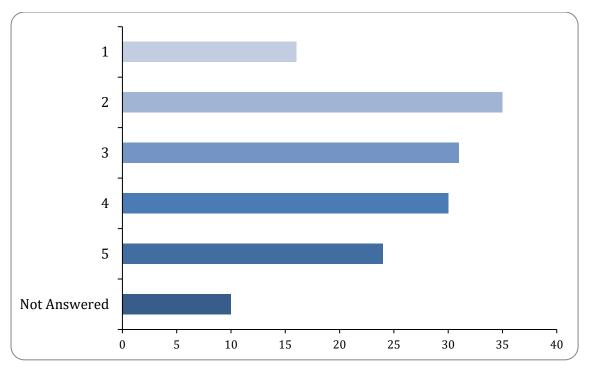
Option	Total	Percent
1	27	18.49%
2	49	33.56%
3	29	19.86%
4	21	14.38%
5	11	7.53%
Not Answered	9	6.16%

Priorities for Council Housing - Investing to improve the look and feel of our council estates



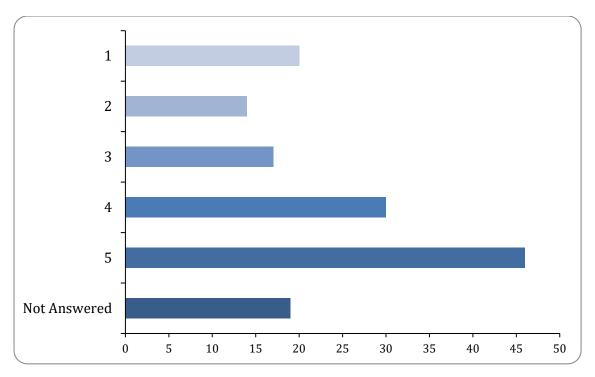
Option	Total	Percent
1	14	9.59%
2	25	17.12%
3	37	25.34%
4	36	24.66%
5	26	17.81%
Not Answered	8	5.48%

Priorities for Council Housing - Improving energy efficiency of existing council homes and progressing to zero carbon



Option	Total	Percent
1	16	10.96%
2	35	23.97%
3	31	21.23%
4	30	20.55%
5	24	16.44%
Not Answered	10	6.85%

Priorities for Council Housing - Targeted estate regeneration e.g. Blackbird Leys and Barton



Option	Total	Percent
1	20	13.70%
2	14	9.59%
3	17	11.64%
4	30	20.55%
5	46	31.51%
Not Answered	19	13.01%

Please enter any additional comments here

There were 25 responses to this part of the question.

8: Do you have any other comments?

Please enter your comments

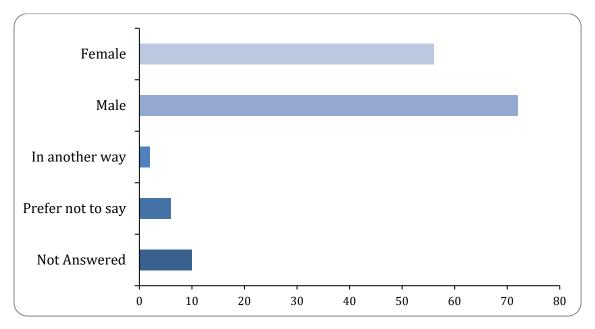
There were 33 responses to this part of the question.

9: What is your postcode?

Postcode

10: Which of the following best describes how you think of yourself? Sex

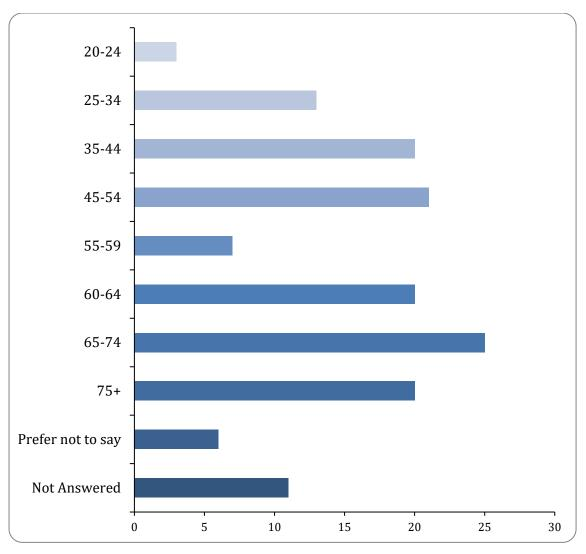
There were 136 responses to this part of the question.



Option	Total	Percent
Female	56	38.36%
Male	72	49.32%
In another way	2	1.37%
Prefer not to say	6	4.11%
Not Answered	10	6.85%

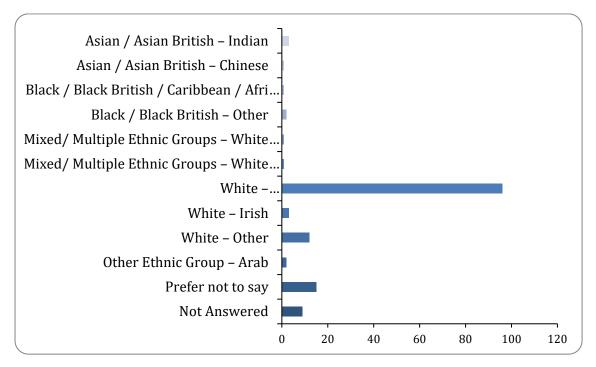
11: Which age bracket do you fall into?

Age



Option	Total	Percent
Under 16	0	0.00%
16-19	0	0.00%
20-24	3	2.05%
25-34	13	8.90%
35-44	20	13.70%
45-54	21	14.38%
55-59	7	4.79%
60-64	20	13.70%
65-74	25	17.12%
75+	20	13.70%
Prefer not to say	6	4.11%
Not Answered	11	7.53%

12: Which of the following best describes your ethnicity? Ethnicity



Option	Total	Percent
Asian / Asian British – Indian	3	2.05%
Asian / Asian British – Pakistani	0	0.00%
Asian / Asian British – Bangladeshi	0	0.00%
Asian / Asian British – Chinese	1	0.68%
Asian / Asian British – Other	0	0.00%
Black / Black British / Caribbean / African – Caribbean	0	0.00%
Black / Black British / Caribbean / African – African	1	0.68%
Black / Black British – Other	2	1.37%
Mixed/ Multiple Ethnic Groups – White and Black Caribbean	1	0.68%
Mixed/ Multiple Ethnic Groups – White and Black African	0	0.00%
Mixed/ Multiple Ethnic Groups – White and Asian	1	0.68%
Mixed/ Multiple Ethnic Groups – Other	0	0.00%
White – English/Welsh/Scottish/Northern Irish/British	96	65.75%
White – Irish	3	2.05%
White – Gypsy or Irish Traveller	0	0.00%
White – Roma	0	0.00%
White – Other	12	8.22%
Other Ethnic Group – Arab	2	1.37%

Other Ethnic Group – Any other ethnic group	0	0.00%
Don't know	0	0.00%
Prefer not to say	15	10.27%
Not Answered	9	6.16%